

#### **Features:**

- Rechargeable flood lights, also in the car to charge the use of.
- Life time 3 to 4 hours.
- Provide120º beam angles.
- Portable, easy to use.
- Low Power Consumption: Less than 60 Watts.
- Long lifetime: 25000 hours (L<sub>70</sub>).
   Sturdy Construction:
- UV Stabilized toughened glass and Aluminum alloy Lamp Base.
- High CRI: 70-85.
- Correlated Color Temperature:2700-6500K.
- Operating temperature: -20°C~+60°C.
- 100-240V AC input.
- DC8.4V/500mA input to lights.
- Battery capacity: 7.4V 4000mAh.
- Battery: 18650.

### **Benefits:**

- Energy Cost Savings:
   Over 60% Compared to Incandescent.
- Solid-State:
   High-Shock & High-Vibration Resistant,
   Both Electrical and Mechanical
- Energy Cost Savings:
- Eco-Friendly:
   No Mercury, No Lead Content
- No Hazardous Emissions:
   No UV or IR Radiation
- Constant Light Output:
   Even Lighting, Non-Halation

## **Applications:**

- Outdoor camping
- Night construction
- Emergency lighting
- Outdoor adventure
- Mountain camping
- Self driving travel
- Other light sources

## **Product Specifications:**

Diffuser	Toughened glass
Input Voltage	100-240V AC
IP	IP65
Wattage	60W
Power Factor	
Operating frequency	50-60Hz
Operating Temperature	-20°C ∽ +60°C
Storage Temperature	-30°C ∽ +70°C
Net Weight per piece (Kg)	2.13
Certifications	RoHS Compliant

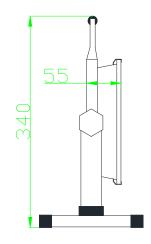
## **Product Selection Guide:**

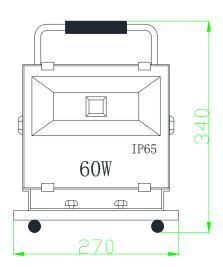
Part No.	Beam Angle	Total Lumens	ССТ	Color	CRI
FL-WW60WC	120º	750±5%	2700-3500K	Warm White	≧70
FL-W60WC	120º	800±5%	5500-6500K	White	<u>≥</u> 70



0	FL:	Product Type.	
2	XX:	WW- Warm White W- White	
3	60W:	The single LED power is 60W	
4	C:	AC100-240V	

# **Product Dimensions:**

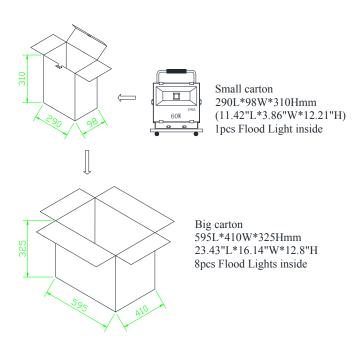




#### Notes:

- 1. All dimensions unit in mm
- 2. Tolerances are  $\pm 0.5$ mm unless otherwise noted.

# Package Dimension:



## **Installation Instructions and Warnings:**

- Turn off power before inspection, installation, or removal.
- Not for use where exposed to the weather
- Do not use in totally enclosed fixtures.
- Not for use with dimmers.
- Please make sure to use a suitable adapter. Please mind the minimum load of your adapter.

#### Notes

The part number, type, and specifications mentioned in this document are subject to future change and improvement without notice. Before production usage customer should refer to the latest datasheet for the updated specifications.